

# \$14.4 Tribes and Tribal Million awarded to Organizations

# Fiscal Year 2020 BIA Regions Breakdown

### **Eastern Region**

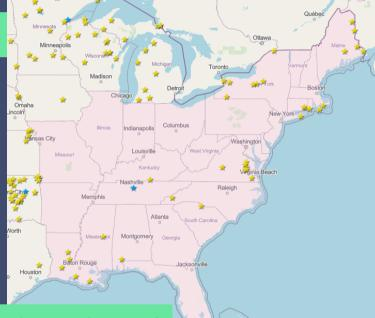
11 awards - \$789,161

**One** Training and Workshops

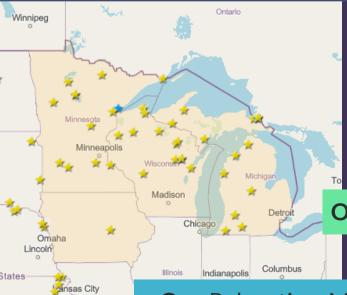


**Eight** Adaptation Planning and Travel





Two Ocean and Coastal Management Planning and Travel



## **Midwest Region**

6 awards - \$664,254

Four Adaptation Planning



One Ocean and Coastal Management Planning



One Relocation, Managed Retreat, or Protect-in-Place Planning

### **Great Plains Region**

4 awards - \$323,231

**One** Training and Workshops

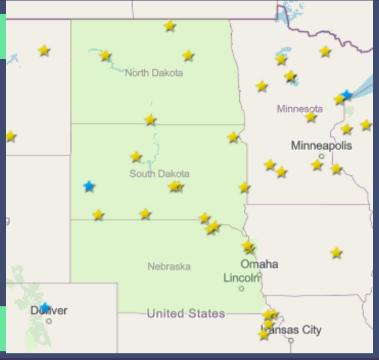


**One Adaptation Planning and Travel** 



**One** Capacity Building

Wichita



### **Eastern Oklahoma Region**

5 awards - \$348,491

Two Training and Workshops



**Two** Adaptation Planning Travel



**One** Capacity Building



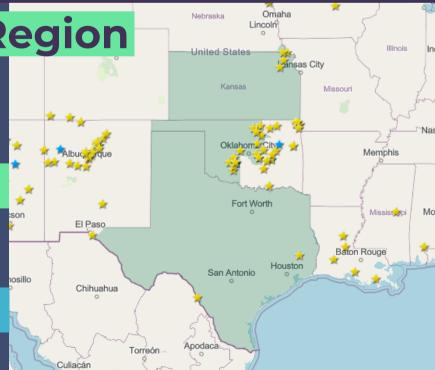
# Southern Plains Region

7 awards - \$373,586

Four Adaptation Planning and Travel



**Three** Capacity Building



# Salt Lake City

**Rocky Mountain Region** 

2 awards - \$208,277

**One** Training and Workshops



**One** Capacity Building

# **Southwest Region**

5 awards - \$255,781

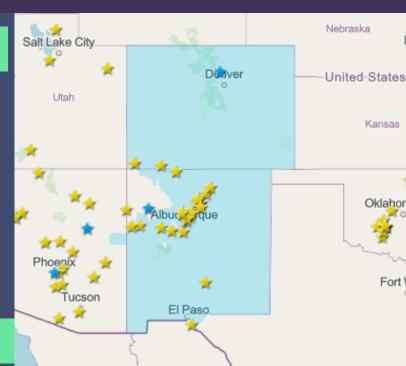
**One** Training and Workshops



**Three Adaptation Planning Travel** 



**One** Capacity Building





# Navajo Region



### **Western Region**

5 awards - \$298,610

Four Adaptation Planning and Travel



**One** Capacity Building



